











## Model trims



Click the trim names to compare features.











### Prices

Trim		ELECTRIC	Maximum ir.	enitrology (kg)	Gross 1,	WITP CO	LCDV Codes	Basic MRF	RP <sup>†</sup> Governm grant ∕	ent Basic price after PiVG
Enterprise	М	ë-Berlingo Panel Van M 50kWh EAT8 Auto Enterprise	781	3.3	2455	0	2CK91CNZIFT0A070	£27,955	£2,500	£25,455
	XL	ë-Berlingo Panel Van XL 50kWh EAT8 Auto Enterprise	709	3.9	2450	0	2CK95CNZIFT0A070	£28,905	£2,500	£26,405
Driver	М	ë-Berlingo Panel Van M 50kWh EAT8 Auto Driver	759	3.3	2450	0	2CK91CNZIFT09Q70	£30,055	£2,500	£27,555
	XL	ë-Berlingo Panel Van XL 50kWh EAT8 Auto Driver	691	3.9	2450	0	2CK95CNZIFT09Q70	£31,005	£2,500	£28,505
Crew Van Enterprise	XL	ë-Berlingo Crew Van XL 50kWh EAT8 Auto Enterprise	642	1.8**	2455	0	2CK9SLEZIFT0A070	£30,505	£2,500	£28,005

### Electric information at your fingertips

The driver's display behind the steering wheel provides battery charge status and there's a range of additional information via the 10 inch central touchscreen.



All information and prices correct at time of publication, but are subject of matters including, but not limited to, any changes in legislation and/or any changes by the government). Please see our Prices and Specifications brochures or contact your local Citroën Retailer for the most up-to-date prices and specification details for all models. CO<sub>2</sub> figures above are for a standard vehicle without any additional optional equipment. The addition of optional extras could increase the certified CO<sub>2</sub> emission output.

- \* Driver versions benefit from the EXTENSO® seat which provides an
- \*\* Crew Van dimensions are based upon figures with the 2nd row seats in place. For information on dimensions with 2nd row seats folded, and 2nd row seats folded with EXTENSO® seat, please refer to Berlingo
- \*\*\*WLTP figures shown are for comparison purposes and should only be ^ The Government PiVG is worked out at 35% of compared to the fuel consumption and CO<sub>2</sub> values of other vans tested to the same technical standard. The fuel consumption achieved, and CO<sub>2</sub> produced, in real world conditions will depend upon a number of factors including, but not limited to: the accessories fitted (pre and post registration); variations in weather; driving styles and vehicle load. The WLTP (Worldwide Harmonised Light Vehicles Test Procedure) is used to measure fuel consumption and CO<sub>2</sub> figures.
- † All Manufacturer's Recommended Basic Prices are exclusive of V.A.T., Delivery to Retailer and Number Plates, Government First Registration Fee and Vehicle Excise Duty.



Legal notice ELECTRIC VEHICLES:

The range and electric consumption figures mentioned comply with the WLTP test procedure, on the basis of which new vehicles are type approved from 1 September 2018. They may vary depending on actual conditions of use and on different factors such as: speed, thermal comfort on board the vehicle, driving style and outside temperature. The charging time depends in particular on the power of the charger on board the vehicle, the charging cable and the type and power of the charging station used.











## Prices

Trim	7	ICE	Maximum is	Load Sp.	Gross V.	MITO CO	LCDV Codes	Basic MRRP†
Enterprise	М	Berlingo Van M PureTech 110 S&S 6-speed Manual Enterprise	990	3.3	2310	142-171	2CK91CNL5KT0A070	£19,255
	М	Berlingo Van M BlueHDi 100 S&S 6-speed Manual Enterprise	1057	3.3	2370	136-161	2CK91CNP6KT0A070	£20,255
	М	Berlingo Van M BlueHDi 130 S&S EAT8 Auto Enterprise	1059	3.3	2385	143-171	2CK91CNP41T0A070	£22,655
	XL	Berlingo Van XL BlueHDi 100 S&S 6-speed Manual Enterprise	939	3.9	2380	136-161	2CK95CNP6KT0A070	£21,205
	XL	Berlingo Van XL BlueHDi 130 S&S EAT8 Auto Enterprise	953	3.9	2400	143-171	2CK95CNP41T0A070	£23,605
Driver	М	Berlingo Van M BlueHDi 100 S&S 6-speed Manual Driver	982	3.3	2390	136-161	2CK91CNP6KT09Q70	£22,355
	М	Berlingo Van M BlueHDi 130 S&S EAT8 Auto Driver	982	3.3	2400	143-171	2CK91CNP41T09Q70	£24,755
	XL	Berlingo Van XL BlueHDi 100 S&S 6-speed Manual Driver	936	3.9	2400	136-161	2CK95CNP6KT09Q70	£23,305
	XL	Berlingo Van XL BlueHDi 130 S&S EAT8 Auto Driver	927	3.9	2400	143-171	2CK95CNP41T09Q70	£25,705
Crew Van Enterprise	XL	Berlingo Crew Van XL BlueHDi 100 S&S 6-speed manual Enterprise	840	1.8**	2400	136-161	2CK9SLEP6KT0A070	£22,805

All information and prices correct at time of publication, but are subject to change at any time without prior notice (which may occur as a result of matters including, but not limited to, any changes in legislation and/or any changes by the government). Please see our Prices and Specifications brochures or contact your local Citroën Retailer for the most up-to-date prices and specification details for all models. CO<sub>2</sub> figures above are for a standard vehicle without any additional optional equipment. The addition of optional extras could increase the certified CO<sub>2</sub> emission output.









Driver versions benefit from the EXTENSO seat which provides an additional load length of 1273 mm and increases the load volume

<sup>\*\*</sup> Crew Van dimensions are based upon figures with the 2nd row seats in place. For information on dimensions with 2nd row seats folded, and 2nd row seats folded with EXTENSO® seat, please refer to Berlingo

<sup>\*\*\*</sup>WLIP figures shown are for comparison purposes and should only be compared to the fuel consumption and CO<sub>2</sub> values of other vans tested to the same technical standard. The fuel consumption achieved, and CO<sub>2</sub> produced, in real world conditions will depend upon a number of factors including, but not limited to: the accessories fitted (pre and post registration); variations in weather; driving styles and vehicle load. The WLTP (Worldwide Harmonised Light Vehicles Test Procedure) is used to measure fuel consumption and CO<sub>2</sub> figures.

<sup>†</sup> All Manufacturer's Recommended Basic Prices are exclusive of V.A.T., Delivery to Retailer and Number Plates, Government First Registration Fee and Vehicle Excise Duty.

# Equipment

Standard equipment		Panel Van		Crew Va
<ul> <li>Cost option</li> <li>* Additional terms &amp; conditions apply to connected services, including customer acceptance of location sharing prior to activation. Subject to subscription - after you have taken delivery of your vehicle, please click here to subscribe.</li> </ul>				
	Enterprise	Driver.	Enterprise	
Technology and entertainment			/	
Smartphone Station, Bluetooth® handsfree, and USB socket	•		•	
Smartphone Station with Citroën Connect DAB radio, Bluetooth® handsfree, and USB socket	0		0	
My Citroën Drive Plus featuring 10 inch HD Colour touchscreen with Citroën Connect Navigation & DAB radio, Mirror Screen® (Apple CarPlay® and Android Auto), Bluetooth® handsfree, and USB socket. Includes Real Time Traffic updates (3 years*) & SpeedCam (3 years*)  *subject to subscription - click here to subscribe	0	•	o	
Citroën Connect Box with Emergency & Assistance system	•	•	•	
Safety and security				
Remote central locking with deadlocking. Selective cab and load area locking via 3-button plip remote control key	•	•	•	
Dashboard mounted central locking push button and auto locking above 7mph	•	•	•	
Perimetric and volumetric, Thatcham category 1 approved alarm with tilt sensor	0	•	0	
Manual parking brake PureTech and BlueHDi only	•		•	
Automatic electronic parking brake Standard on ë-Berlingo Enterprise	0	•		
Electronic Stability Control and ABS with Hill Start Assist, EBA and EBFD	•	•	•	
Automatic activation of hazard warning lights on major deceleration	•	•	•	
Driver & Passenger Front Airbags; Curtain Airbag; Side Airbags	•	•	•	
Rolling code transponder immobiliser (Thatcham approved)	•	•	•	
Visible VIN at base of windscreen	•	•	•	
Lockable fuel cap (petrol and diesel versions only)	•	•	•	
Cruise control with programmable speed limiter	•	•	•	
Driver / Passenger seatbelt unfastened warning	•	•	•	
Lane Keep Assist	•	•	•	
Advanced Emergency Braking System	•	•	•	
Intelligent Speed Assistance Speed Limit Information	•	•	•	
Driver Attention Alert	•	•	•	

		Panel Van	Cre	ew Van
	Enterprise	Oriver.	Enterprise	
Comfort and convenience				
Air conditioning	•	•	•	
Electric power assisted steering with height and reach adjustable sport steering wheel	•	•	•	
Electric front windows with one-touch operation	•	•	•	
Rear parking sensors	•	•	•	
<b>Dynamic Surround View:</b> Digital rear view mirror and lateral side view, Blind spot, Front & Rear ark Assist, Flankguard detection of fixed obstacles, Reversing Camera with Top Rear Vision	O	•		
Lighting and visibility				
Two-speed and intermittent front wipers	•		•	
Automatic windscreen wipers, Magic Wash® and integrated steering wheel audio controls	0	•	0	
Height adjustable halogen headlights with integrated daytime running lights (DRLs)	•		•	
Eco LED Headlights with integrated daytime running lights (DRLs)		•		
Automatic illumination of headlight control	•	•	•	
Front fog lights	0	•		
High level third brake light	•	•	•	
Electrically adjustable door mirrors with temperature sensor	•		•	
Manually folding door mirrors	•		•	
Electrically adjustable and folding door mirrors with temperature sensor		•		
High Beam Assist	•	•	•	
		,		-
Doors and windows				
Nearside side sliding door	•	•		
Twin sliding side doors (Standard on XL and Crew only)	•	•	•	
Unglazed asymmetric rear doors, opening to 180 degrees	•	•	•	











# Equipment

Standard equipment		Panel Van		Crew Var
o Cost option		/		
* Additional terms & conditions apply to connected services, including customer acceptance of location sharing prior to activation. Subject to subscription - after you have taken delivery of your vehicle, please <a href="click here">click here</a> to subscribe.	Enterprise	Oriver.	Enterprise	
Seating and interior features				
6 way adjustable drivers seat with adjustable headrest: Includes lumbar adjustment and armrest	•	•	•	
4 way folding single passenger seat	•			
Three-seat second-row bench with Rear lap and diagonal inertia-reel seatbelts			•	
EXTENSO® modular folding passenger bench seat with pivoting writing table, storage under central seat, load through hatch in bulkhead and load protection cover	0	•		
4-way Passenger Seat (Reach/Rake) with adjustable headrest and storage/trays on back of seat			•	
Full bulkhead compliant with ISO27956	•			
Two-position moveable ladder frame bulkhead			•	
Overhead storage shelf in cabin	•	•	•	
Front door pockets with 1.5I bottle holders	•	•	•	
12 volt socket in dashboard	•	•	•	
Hard plastic floor protection in cabin (not available on ë-Berlingo versions)	•	•	•	
Carpet floor in cabin (on ë-Berlingo versions only)	•	•	•	
6 floor-mounted load securing rings	•	•	•	
Hard plastic floor protection in load area			•	

		Panel Van		ew Van
	Enterbrise		Enterbrise	
	$\mathcal{E}_{\mathcal{H}}$ e,	Driver.	Ente	
Wheels, tyres and exterior style			/	_
Tyre pressure monitor	•	•	•	-
16 inch grey steel wheels with half hubcap	•		•	
16 inch steel wheels with 'Twirl' wheel cover		•		
16 inch 'Starlit' black alloy wheels	0	0		
Puncture repair kit	•	•	•	
Black side rubbing strips	•		•	
Painted black side rubbing strips		•		
Black door handles	•		•	
Body colour door handles		•		
Black front & rear bumpers	•		•	
Body colour rear bumpers		•		
Sliding door rail cover - Short black trim	•		•	
Body coloured sliding door rail cover		•		
Black exterior mirrors	•		•	
Painted black exterior mirrors		•		
				_
Instruments				_
Rev counter with maintenance and gear efficiency (GEI) indicators (petrol and diesel versions only)	•	•	•	
Multi-function on-board trip computer	•	•	•	
Door opening warning and audible lights-on warning	•	•	•	
				_
Electric Vehicle Specific				_
Mode 3 charging cable with Type 2 connectors (6 meters) - for accelerated charging from wall boxes and dedicated public charging points	•	•	•	
7.4kW single-phase onboard charger	•	•	•	
AVAS: Acoustic Vehicle Alerting System. Generates a sound when travelling at low speed, audible outside the vehicle for pedestrian safety	•	•	•	









### NEW CITROËN Ë-BERLINGO & BERLINGO VAN

All Manufacturer's Recommended Basic Prices are exclusive of VAT.

# Options

#### Standard equipment

* Additional terms & conditions apply to connected services, including customer acceptance of location sharing prior to activation. Subject to subscription - after you have taken delivery of your vehicle, please subscribe on: https://services-store.citroen.co.uk/			Enterorise		Driver		Enterprise				
Safety and security	Option Code	Electric	PureTech/ BlueHDi	Electric	PureTech/ BlueHDi	Electric	PureTech/ BlueHDi				
Perimetric and volumetric, Thatcham category 1 approved alarm with tilt sensor	AB13	£22	25		•	£2	225				
Technology and entertainment	Option Code										
My Citroën Drive Plus featuring 10 inch HD Colour touchscreen with Citroën Connect Navigation & DAB radio, Mirror Screen® (Apple CarPlay® and Android Auto), Bluetooth® handsfree, and USB socket. Includes Real Time Traffic updates (3 years*) & SpeedCam (3 years*)  *subject to subscription - click here to subscribe	ZJA4			•		• £8					
Smartphone Station with DAB Smartphone Station with DAB is a free of charge option for the UK, Retailers must select this option when ordering a vehicle to receive the Smartphone Station with DAB	ZJA0	£	0							£0	
Load carrying											
Glazed window in bulkhead	PX35	£6	01								
Offside sliding side loading door	PC19	£27	75 <sup>2</sup>	£2	£275²		•				
Glazed asymmetric rear doors, opening to 180 degrees. Window in larger door is heated and includes a windscreen wiper	PB04	£20	)O <sup>3</sup>				•				
EXTENSO® modular folding passenger bench seat with pivoting writing table, load through hatch in bulkhead and load protection cover, driver's lumbar adjustment, storage under central seat, electric parking brake	ME08	£4!	50		•						
Non-skid wood floor trim	GB33	£27	70	£	270	£2	270				
Electric vehicle specific											
11 kW three-phase onboard charger - offers faster charging only where three-phase power is available <sup>4</sup>	LZ04	£3!	50	£	350	£3	350				
Wheels, tyres & driving characteristics											
16 inch 'Starlit' Black Alloy wheels	DZSC	£30	005	£3	500 <sup>5</sup>						
Full size steel spare wheel	LV00	£10	)5 <sup>6</sup>	£1	1056	£1	056				

- 1 Not Compatible with Bulkhead/Bench Seat (ME08).
- 2 Standard on long wheelbase Panel Vans & all wheelbase Crew Van.
- 3 Not compatible with City Pack (N202).
- 4 11 kW three-phase onboard charger option is not recommended unless you intend to charge your New ë-Berlingo Van primarily from a source connected to three-phase power (unlikely if a home charge point). Using this charger in conjunction with a single-phase power source will actually charge your vehicle more slowly than the standard 7.4 kW single-phase onboard charger.


### Extenso<sup>®</sup> cabin

The modular Extenso® cab features three seats plus useful flexibility and smart storage spaces. It also accommodates longer objects from the rear extending load length to up to 3.44 m.

Three individual seats in the front for your team.

**Crew Van** 

**Panel Van** 



The central seatback can be folded down to access a pivoting table.



Fold the side passenger seat up to provide additional space for transporting fragile loads in the footwell.











### NEW CITROËN Ë-BERLINGO & BERLINGO VAN

All Manufacturer's Recommended Basic Prices are exclusive of VAT.

# Options

#### Standard equipment

\* Additional terms & conditions apply to connected services, including customer acceptance of location sharing prior to activation. Subject to subscription - after you have taken delivery of your

vehicle, please subscribe on: https://services-store.citroen.co.uk/								
			Enterprise		s.		Enterorise	
			Ente		Driver		Ente	
Packs	Option Code	Electric	PureTech/ BlueHDi	Electric	PureTech/ BlueHDi	Electric	PureTech/ BlueHDi	′
City Pack: Dynamic Surround View, Front and Rear Park Assist, Dynamic Rearward Vision by Camera (RVC) - Camera located on the top of swing door with cabin visibility on 5 inch screen on the rear-view mirror, Visual Park Assist, Side Vision by Camera, Blind Spot Detection, Fog Lights, Reversing Camera with Top Rear Vision, Flank Guard detection of fixed obstacles, Foldable Mirror	N202	£1,0	£1,050 <sup>7</sup>		•			
Comfort Connect Pack: Multimedia Navi System (ZJA4), Dynamic Rearward Vision by Camera (RVC) - Camera located on the top of swing door with cabin visibility on 5 inch screen on the rear-view mirror, Comfort pack: Modular bulkhead and dual passenger bench seat (ME08), Electric windows, Electric/heated/foldable mirrors, Leather heated steering wheel, Electric parking brake	J6UA	£1,700	£1,600	•				
Cargo Pack: Four stowage rings, LED reinforced lighting, 12V socket in loading area, 220V plug socket	ES03	£250		£250				
Worksite Kit Pack: Grip Control with Hill Descent Assist, Michelin Latitude Tour Mud and Snow tyres, increased ground clearance, underbody protection plate and full sized spare wheel	GA03	£450				£450		
Access & Go Pack: Keyless Access, Wireless Charging, Automatic Climate Control, Electric Parking Brake, Automatic Windscreen Wipers, Automatic Headlamps, Fog Lights, Foldable Door Mirrors	J682	£400	£500					
Drive Assist Pack: Highway Integrated Assist (HIA), Adaptive Cruise Control with Stop & Go (ACC), Lane Positioning Assist (LPA), AEBS3, Extended Panels Recognition (e-TSR)	ZVL0	£1,2	250 <sup>8</sup>					
<b>Winter Pack:</b> Leather Heated Steering Wheel, Heatpump, Automatic Air Conditioning and Recirculation System	J6SR	£350				£350		
Advanced Comfort Seats Pack: Advanced Comfort Trim, Lumbar Settings and Armrests, Modular Bulkhead & Passenger Bench Seat	OPDV	£400	£500					
Exterior style								
Icy White flat paint	POPR	•			•		•	
Kiama Blue metallic paint	ONM6	£4	00	£400		£	400	
Cumulus Grey metallic paint	M0F4	£4	00	£4	100	54	400	
Perla Nera Black metallic paint	M09V	£4	00	£400		£400		
Arctic Steel special paint	EOZR	£5	45°			£	545°	
Passion Red special paint	E0X9	£5	45°			£	545°	

- 5 Not Compatible with Worksite Pack (GA03). Not Compatible with Crew Van.
- 6 Incompatible with Worksite Pack.
- 7 Not compatible with Asymmetric rear doors (PB04).
- 8 Not compatible with L5K & P6K engine. Not Compatible with 10 inch Multimedia Navi system (ZJA4).
- 9 Special paint subject to extended lead times.

#### Citroën Connected Services

Vehicles equipped with the Citroën Connect box, have an embedded SIM card. So as well as the safety features of this system, a range of other 'connected services' which require data transmission, can be offered on a subscription basis. Additional terms & conditions apply to connected services, including customer acceptance of location sharing prior to activation. Subject to subscription - after you have taken delivery of your vehicle, please subscribe on: https://services-store.citroen.co.uk/

Telemaintenance: proactive monitoring of your vehicle & contact when something needs attention Real Time Traffic & Speedcam Package: live data to enhance the Citroën Connect Nav system

Service availability depends on the hardware on each vehicle. To see if your vehicle is eligible for any services and subscribe, log in or create an account on <a href="https://services-store.Citroën.co.uk/">https://services-store.Citroën.co.uk/</a>

#### SpeedCam/Danger Zones package


Panel Van

The SpeedCam/Danger Zones package helps you identify situations which require increased attention by sending you both audible and visual alerts (subject to settings). Within the UK the service highlights different types of speed cameras, and red light cameras, as well as accident blackspots. While the service is operational across most of Europe, it adapts as necessary when travelling in different countries to ensure the local laws with respect to Speed Camera identification are followed. This option can be added to your Citroën Connect Nav subscription at any time. Please visit <a href="https://services-store.citroen.co.uk/">https://services-store.citroen.co.uk/</a> to subscribe.

**Crew Van** 

### Your mobile office

Along with a secure top box for safe storage of laptops, Berlingo Van also offers wireless charging and a 220V socket to help you work on the move.















### Colours, wheels and interior

### Body colours













(SP) Special Paint\* (M) Metallic

\*Not available on Driver Edition.

Option availability varies according to version/engine/trim level. Some options are only available as part of a pack. Please refer to the options page for further information.

### Wheels



16 inch grey steel wheels with black half hub cap

Standard on Enterprise.



16 inch black steel wheels with full size hub cap


Standard on Driver.



16 inch 'Starlit' black alloy wheels

Optional on Enterprise and Driver. Not compatible with Crew Van or Worksite Pack.

### Interior ambience



**Curitiba Grey** 









## Technical

	PureTech 110 S&S 6-speed manual	BlueHDi 100 S&S 6-speed manual	BlueHDi 130 S&S automatic
Engine			
Capacity (cc)	1199	1499	1499
Cylinders / Valves	3 / 12	4 / 16	4 / 16
Max power CEE bhp (kW/rpm)	81 (110) / 5500	75 (102) / 3750	96 (131) / 3750
Max torque CEE lb/ft (Nm/rpm)	205 (151) / 1750	250 (184) / 1750	300 (221) / 1750
Bore and stroke (mm)	75 x 90.5	75 x 84.8	75 x 84.8
Fuel system	Petrol - Turbo-charged direct injection	Diesel - High pressure turbo-charged direct injection	Diesel - High pressure turbo-charged direct injection
Euro status	Euro 6e (RDE Step 2)	Euro 6e (RDE Step 2)	Euro 6e (RDE Step 2)
Stop & Start system	•	•	•
Transmission			
Gearbox	Manual	Manual	Automatic
Number of gears	6	6	8
Driven wheels	Front	Front	Front
Performance (All figures driver alone)			
Max speed (mph)	107	103	114
Full tank capacity Litres (gallons)	60 (13.20)	53 (11/66)	53 (11/66)
AdBlue tank capacity Litres (gallons)	N/A	17 (3.74)	17 (3.74)
Brakes Front/Rear		283mm Ventilated front discs / 268mm Solid rea	ır discs

Battery Electric Vehicle 50 kWh
Lithium-ion 50 kWh
205 miles
270 @ 3674
100 (136) / 5500
31 hours 10 minutes
7 hours 30 minutes
5 hours 4 minutes
30 minutes
Automatic
82

#### Legal notice ELECTRIC VEHICLES:

The range and electric consumption figures mentioned comply with the WLTP test procedure, on the basis of which new vehicles are type approved from 1st September 2018.

They may vary depending on actual conditions of use and on different factors including (but not limited to): - speed

- thermal comfort on board the vehicle
- driving style
- outside temperature.

The charging time depends in particular on the power of the charger on board the vehicle, the charging cable and the type and power of the charging station used.











# CO<sub>2</sub> & Fuel Economy\*

		WLTP CO₂ Emiss	ions Combined (g/km)**	WLTP ECONOMY O	Combined (Litres/100km)	WLTP ECONO	DMY Combined (mpg)
		Vehicle Low	Vehicle High	Vehicle Low	Vehicle High	Vehicle Low	Vehicle High
	Enterprise						
М	PureTech 110 S&S 6-speed Manual	142	171	6.3	7.6	44.7	37.1
М	BlueHDi 100 S&S 6-speed Manual	136	161	5.2	6.1	54.4	46.0
М	BlueHDi 130 S&S EAT8 Auto	143	171	5.4	6.5	51.9	43.0
XL	BlueHDi 100 S&S 6-speed Manual	136	161	5.2	6.1	54.4	46.0
XL	BlueHDi 130 S&S EAT8 Auto	143	171	5.4	6.5	51.9	43.0
	Driver						
М	BlueHDi 100 S&S 6-speed Manual	136	161	5.2	6.1	54.4	46.0
М	BlueHDi 130 S&S EAT8 Auto	143	171	5.4	6.5	51.9	43.0
XL	BlueHDi 100 S&S 6-speed Manual	136	161	5.2	6.1	54.4	46.0
XL	BlueHDi 130 S&S EAT8 Auto	143	171	5.4	6.5	51.9	43.0
	Crew Van Enterprise						
XL	BlueHDi 100 S&S 6-speed Manual	136	161	5.2	6.1	54.4	46.0

<sup>\*\*</sup> WLTP figures shown are for comparison purposes and should only be compared to the fuel consumption and CO<sub>2</sub> values of other vans tested to the same technical standard. The fuel consumption and CO<sub>2</sub> produced, in real world conditions will depend upon a number of factors including, but not limited to: the accessories fitted (pre and post registration); variations in weather; driving styles and vehicle load. The WLTP (Worldwide Harmonised Light Vehicles Test Procedure) is used to measure fuel consumption and CO<sub>2</sub> figures. The CO<sub>2</sub> figures display a range to reflect the highest emitting version with all available options added, through to a minimum value to represent the lowest emitting version in standard specification.











# Electric Range

		WLTP Comb	pined Electric Range (km)*	WLTP Combine	ed Electric Range (Miles)*	WLTP City	Electric Range (km)*	WLTP City E	lectric Range (Miles)*	Electric Energy	Consumption (Wh/km)*
		Vehicle Low	Vehicle High	Vehicle Low	Vehicle High	Vehicle Low	Vehicle High	Vehicle Low	Vehicle High	Vehicle Low	Vehicle High
	Enterprise										
М	ë-Berlingo Panel Van M 50kWh EAT8 Auto Enterprise	354.0	289.0	222.0	179.6	489.8	390.7	304.3	242.8	174	217
XL	ë-Berlingo Panel Van XL 50kWh EAT8 Auto Enterprise	354.0	289.0	222.0	179.6	489.8	390.7	304.3	242.8	174	217
	Driver										
М	ë-Berlingo Panel Van M 50kWh EAT8 Auto Driver	354.0	289.0	222.0	179.6	489.8	390.7	304.3	242.8	174	217
XL	ë-Berlingo Panel Van XL 50kWh EAT8 Auto Driver	354.0	289.0	222.0	179.6	489.8	390.7	304.3	242.8	174	217
	Crew Van Enterprise										
XL	ë-Berlingo Crew Van XL 50kWh EAT8 Auto Enterprise	354.0	289.0	222.0	179.6	489.8	390.7	304.3	242.8	174	217

They may vary depending on actual conditions of use and on different factors including (but not limited to):

The charging time depends in particular on the power of the charger on board the vehicle, the charging cable and the type and power of the charging station used.















<sup>\*</sup> The range and electric consumption figures mentioned comply with the WLTP test procedure, on the basis of which new vehicles are type approved from 1st September 2018.

<sup>-</sup> thermal comfort on board the vehicle

<sup>-</sup> driving style

<sup>-</sup> outside temperature.

# Weights & Loads

		Gross Vehicle Weight (GVW)	Kerb weight <sup>1</sup>	Mass in running order	Maximum indicative payload <sup>2</sup>	Max plated front axle <sup>3</sup>	Max plated rear axle <sup>3</sup>	Gross Train Weight (GTW)	Max. braked towing weight <sup>4</sup>	Max. unbraked towing weight	Max. towball weight	Number of seats
	Enterprise											
М	ë-Berlingo Panel Van M 50kWh EAT8 Auto Enterprise	2455	1674	1749	781	1200	1400	3205	750	750	50	2
М	Berlingo Van M PureTech 110 S&S 6-speed Manual Enterprise	2310	1320	1395	990	1200	1400	3210	900	690	74	2
М	Berlingo Van M BlueHDi 100 S&S 6-speed Manual Enterprise	2370	1388	1463	1057	1200	1400	3370	1000	720	74	2
М	Berlingo Van M BlueHDi 130 S&S EAT8 Auto Enterprise	2385	1401	1476	1059	1200	1400	3385	1000	720	74	2
XL	ë-Berlingo Panel Van XL 50kWh EAT8 Auto Enterprise	2450	1741	1816	709	1200	1400	3200	750	750	50	2
XL	Berlingo Van XL BlueHDi 100 S&S 6-speed Manual Enterprise	2380	1441	1516	939	1200	1400	3430	1050	750	74	2
XL	Berlingo Van XL BlueHDi 130 S&S EAT8 Auto Enterprise	2400	1447	1522	953	1200	1400	3400	1000	750	74	2
	Driver											
М	ë-Berlingo Panel Van M 50kWh EAT8 Auto Driver	2450	1691	1766	759	1200	1400	3200	750	750	50	3
М	Berlingo Van M BlueHDi 100 S&S 6-speed Manual Driver	2390	1408	1483	982	1200	1400	3390	1000	730	74	3
М	Berlingo Van M BlueHDi 130 S&S EAT8 Auto Driver	2400	1418	1493	982	1200	1400	3400	1000	720	74	3
XL	ë-Berlingo Panel Van XL 50kWh EAT8 Auto Driver	2450	1759	1834	691	1200	1400	3200	750	750	50	3
XL	Berlingo Van XL BlueHDi 100 S&S 6-speed Manual Driver	2400	1464	1539	936	1200	1400	3430	1030	750	74	3
XL	Berlingo Van XL BlueHDi 130 S&S EAT8 Auto Driver	2400	1473	1548	927	1200	1400	3400	1000	750	74	3
	Crew Van Enterprise											
XL	ë-Berlingo Crew Van XL 50kWh EAT8 Auto Enterprise	2455	1813	1888	642	1200	1400	3205	750	750	50	5
XL	Berlingo Crew Van XL BlueHDi 100 S&S 6-speed manual Enterprise	2400	1560	1635	840	1200	1400	3430	1030	750	74	5

(1) Without driver. Kerb weight is calculated for a European base specification vehicle including oil, water, lubricants, tools, spare wheel and 90% full fuel tank. Weights may change with the addition of equipment. (2) Maximum indicative payload is calculated as the difference between GVW and kerb weight. However, due to (3) Within limits of GVW. manufacturing tolerances and differences in the specification of UK vehicles, the mass in service figure provides a closer indication of the vehicle weight and therefore enables a more realistic payload to be calculated. An individual vehicle must be weighed to establish the exact kerb weight and payload applicable to that vehicle. It is the responsibility of the driver to ensure the vehicle is operated within the legal limits.

(4) Maximum recommended towing weight within limits of GTW.











## Dimensions

### **Exterior Dimensions**

Panel Van & Crew Van				
(mm)	М	XL		
Wheelbase	2785	2975		
Overall length	4403	4753		
Overall height	1796 - 1860	1812 - 1860		
Width (excluding door mirrors)	1848			
Width (including door mirrors)	2107			
Front overhang	892			
Rear overhang	726	886		
Minimum Ground Clearance	145 (1A Low Payload) 160 (1C High Payload)	160		
Minimum Ground Clearance (with Worksite Pack)	175 (1A Low Payload) 182 (1C High Payload)	175		

### Dimensions of doors

Panel Van & Crew Van					
(mm)	М	XL			
Min. width of side sliding door	641				
Max. width of side sliding door	Max. width of side sliding door 675				
Max. load height of side sliding door	1072				
Max. width of rear opening	1241				
Load width at floor of rear opening	1241				
Load width at top of rear opening	10	87			
Maximum load height of rear opening	1196				

### **Interior Dimensions**

Panel Van				
(mm)	М	XL		
Load length at mid-height	1525	1875		
Load length at floor (without EXTENSO® seat folded if applicable)*	1817	2167		
Load length at floor (with EXTENSO® seat folded if applicable)*	3090	3440		
Load width between wheel arches	1229			
Max. load width	1527			
Max. load height	1200	1270		
Load volume m³ (without EXTENSO® seat folded if applicable)	3.3	3.9		
Load volume m³ (with EXTENSO® seat folded if applicable)	3.8	4.4		
Rear sill load height min to max	547 - 588	560 - 569		
Rear sill load height min to max (with Worksite Pack)	601 - 625	604 - 617		

Note: Measurements quoted are based on a non ply van delivered from the factory.

\*Load length at floor along centre is impacted by rear door locking mechanism (by approximately 60mm)

Crew Van				
(mm)	XL			
Load length at floor (without rear seats or passenger seat folded)	1450			
Load length at floor to bulkhead (with rear seats folded and bulkhead in forward position)	2000			
Load length at floor to front of cab (rear seats & passenger seat folded and load-through bulkhead open)	3050			
Load width between wheel arches	1229			
Max. load width	1527			
Max. load height	1243			
Load volume m <sup>3</sup> (without rear seats or passenger seat folded)	1.8			
Load volume m <sup>3</sup> (rear seats folded & bulkhead in forward position)	3.5			
Load volume m <sup>3</sup> (rear seats & passenger seat folded and load-through bulkhead open)	4.0			
Rear sill load height min to max	560 - 569			













### NEW CITROËN Ë-BERLINGO & BERLINGO VAN

### Citroën & You

A network of Citroën Van Retailers, Authorised Repairers and Parts Distributors are equipped and trained to meet the needs of today's Citroën customer.

Retailers can offer advice on vehicle funding; via Leasys with packages such as Contract Hire, Finance Lease or Lease Purchase for Business Users, or via Citroën Financial Services with Hire Purchase or Citroën Personal Contract Purchase for Retail buyers.

In addition Authorised Repairers have a team of technicians skilled in the care and maintenance of Citroën products.

### Delivery and number plates

There is a standard charge for delivery with number plates as follows:

Citroën Berlingo & Berlingo Van, Dispatch and Relay:

the Government First Registration Fee. Where delivery is not made to the customer at the Retailer's premises, a further charge may be made at the Retailer's discretion.

### Vehicle Excise Duty

Vehicle conversions

converter company is responsible for:

legislation in force at the time

in agreement with the customer

the conversion

V.E.D. rate for all commercial vehicles up to and including 3,500kg G.V.W.: £335 V.E.D. rate for all commercial vehicles above 3,500kg G.V.W.: £165

V.E.D. is not applicable to electric versions

Conversions of vehicles supplied by Citroën UK

are carried out by independent companies to suit

the needs of individual customers. In all cases, the

• Ensuring that the converted vehicle conforms to all

• The suitability of the conversion carried out,

• The quality of design and workmanship of

### **Comprehensive Warranty**

Citroën Retailer or **Click here**.

Leasys

consultation.

(BVRLA).

Every new Citroën van offers the benefit of a three year\* warranty package, plus a five year anti-

Citroën and consequently, can provide quick vehicle

Specialised in Medium to Long-Term Leasing options

and innovative solutions designed around customers,

for a best-in-class experience. Their team of experts

can personally support you and provide dedicated

Leasys is equally owned by Stellantis and Crédit Agricole Consumer Finance and is a member of

the British Vehicle Rental and Leasing Association

For further information, please contact your local

and Fleet Management solutions for businesses of all sizes, Leasys lead mobility by offering sustainable

delivery to keep your business mobile.

In addition, the ë-Berlingo, ë-Dispatch and ë-Relay offer a manufacturer's battery warranty of eight years/100,000 miles up to 70% charging capacity.

- \* Two years' unlimited mileage manufacturer's warranty. No-fee customer option of one year's Retailer provided warranty, only on vehicles sourced from Citroën UK Limited. Note: Retailer provided warranty is limited to 100,000 miles for all commercial vehicles including motorhomes and other converted vehicles.
- \*\* Against all internal to external perforation to bodywork or underbody on condition the van undergoes an inspection by a Citroën franchised Retailer on its second and fourth anniversaries.

### Citroën Assistance

In response to a free telephone call in the UK, Citroën Assistance brings rapid expert roadside assistance to you in an emergency.

It comes free of charge for a full year, from date of vehicle registration, and operates 24 hours a day in all parts of the UK and Europe. Services include nationwide recovery for both van and passengers, accommodation and vehicle storage if required. You can also purchase additional Citroën Assistance via your local Citroën Retailer at any time. Please note,

Citroën Assistance only applies to incidents covered Why not add the following option by the new vehicle warranty, and excludes non-Leasys is the proud Business Contract Hire partner of vehicle faults, such as running out of fuel, mis-fuelling, loss of keys, lock-ins, road traffic accidents and punctures/wheel changes. ë-Berlingo, ë-Dispatch and ë-Relay comes with a free of charge three year Citroën Assistance starting from the date of registration.

For more details please <u>click here</u>

### Servicing

Available up to one year from your vehicle's registration date, but before its first chargeable service, a Citroën Servicing package enables you to pay in advance for:

- Scheduled Servicing<sup>†</sup>
- Annual Service(s)† for vehicles with a two year service plan
- Brake Fluid Replacement<sup>†</sup>

This package can be personalised depending on your perforation\*\* warranty and a two year paint warranty. needs, with options ranging from 12 to 60 months and 10,000 to 100,000 miles.

<sup>†</sup> As outlined in your vehicle's Maintenance & Warranty Guide.

#### Maintenance

For a single fee or low monthly payments, you can put yourself in control of your maintenance costs. Depending on your needs, you can choose from a package that covers you between 12 and 48 months and between 10,000 and 150,000 miles and provides you with:

- Scheduled Servicing<sup>†</sup>
- Periodic Maintenance<sup>†</sup>
- Wear and Tear Cover The replacement of friction materials such as brake pads, discs, wiper blades, clutch and other such items needed to keep you and your vehicle on the move
- Citroën Assistance, provided by the AA, includes: Roadside & At Home Assistance, Recovery, Onward Travel and European Cover
- MOT test fees

to your chosen package:

- Replacement of worn tyres, including wheel balancing (includes puncture repairs)
- Replacement vehicle whilst yours is being serviced or MOT'd

Rest assured that all Maintenance and Servicing work will be carried out by qualified Citroën Technicians at any Citroën Authorised Repairer within the UK, using only Citroën Original Equipment and Approved Parts.

For further information, please contact your Citroën Retailer.

### Citroën Motor Insurance

Citroën Insurance has been designed specifically for our vehicles. You don't just get repairs you get Citroën expertise, service, quality and parts. You see, where other insurers see a vehicle, we see a Citroën.

So, when the time comes to renew your insurance cover, call Citroën Insurance on 0370 024 2725. (Lines open 8am-8pm weekdays, 9am-5pm Saturdays)

### Alternatively, visit www.citroen.co.uk for more information or to apply online.

Citroën Insurance policies are underwritten by U K Insurance Limited, Registered office: The Wharf, Neville Street, Leeds, LS1 4AZ. Registered in England & Wales No. 1179980. U K Insurance Limited is authorised by the rudential Regulation Authority and regulated by the Financial Conduct Authority and the Prudential Regulation Authority. Citroën Insurance is a trading style of PSA Finance UK Limited (company registration number: 01024322) having its registered office at 61 London Road, Redhill, Surrey, RH1 1QA.

#### Internet

**Click here** to visit the Citroën Website for full information on all Citroën products and offers available in the UK, together with details of our environmental and recycling policies. Or **click here** to contact Citroën directly. Alternatively, for further information, please contact your Citroën Retailer.

### Citroën Fleet and Business sales

• Claims under guarantee relating to the conversion

incurred in respect of the works carried out by such independent

quality and legal conformity of such conversion works.

All Citroën New Van Retailers are dedicated to meeting the specialist needs of both the fleet and business buyer. Their comprehensive service can include advice on important business vehicle decisions, such as alternative acquisition methods, disposal of existing vans, priority servicing and much more. In short, their expertise aims to provide a 'total transport solution' for all your fleet or business vehicle needs.

For more information on Citroën fleet and business a home call service, replacement vehicle, hotel sales please contact your local Citroën Retailer or

TEST DRIVE

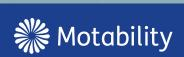








To find out more visit citroen.co.uk



nothing moves us like Citroën

To find out more about Motability, please contact your local retailer or click here

NOTE: Every endeavour has been made to ensure that the information, including prices, contained in this leaflet was accurate at the time of publishing April 2024. The Company however, reserves the right, whilst preserving the essential characteristics of the models described, to introduce at any time modifications, changes of details, equipment or acces as may be considered necessary to improve the models described or for any other reason of a constructional or operational nature.

Designed and produced by www.weareacuity.com













